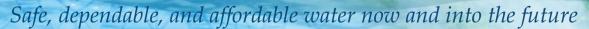


Stakeholder Advisory Group

Board of Water Supply City & County of Honolulu

Wednesday April 11, 2018





Dave Ebersold

Facilitator

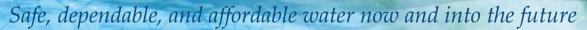
WELCOME



Public Comments on Agenda Items

Meeting Objectives

- Receive updates regarding the BWS
- Seek your input on draft Water System Facilities Charge
- Seek your input on draft public presentation on proposed water rate increases
- Seek your input on the future direction of the Stakeholder Advisory Group





Ernest Lau P.E.

BWS Manager and Chief Engineer

BWS UPDATES

U.S. Navy sponsored Red Hill Fuel Storage Tank Project Update Meeting

- March 14, 2018
- Information about the ongoing work at Red Hill and the AOC between the U.S. Navy, DLA and the Regulatory Agencies can be found at:
 - https://www.epa.gov/red-hill
 - http://health.hawaii.gov/shwb/ust-red-hill-project-main
 - www.cnic.navy.mil/redhill
- Alternative Site Study



BWS Board approves seeking public input on proposed water rates

Public Hearings

The public is welcome at any and all of these meetings and to send comments to the Board of Water Supply by June 30, 2018, by letter or email. Hearings are from 6:30-8:30 p.m. and are scheduled as follows:

HONOLULU	Thursday, April 26, 2018 <i>Mission Memorial Auditorium</i> 550 South King Street, Honolulu, HI 96813	KANEOHE	Tuesday, May 15, 2018 <i>Benjamin Parker Elementary School Cafeteria</i> 45-259 Waikalua Road, Kaneohe, HI 96744
KAPOLEI	Monday, May 14, 2018 <i>Kapolei Hale, Ground Floor Conference Room</i> 1000 Uluohia Street, Kapolei, HI 96707	MILILANI	Thursday, May 24, 2018 <i>Mililani Recreation Center #5</i> 95-1101 Ainamakua Drive, Mililani, HI 96789

Presentations on proposed water rates are offered May – June 2018. To schedule a presentation, contact the Board of Water Supply at:

Email: kelliott-pahinui@hbws.org

Phone: (808) 748-5319

Address: 630 South Beretania Street, Honolulu, HI 96843

Attn: Communications Office



Safe, dependable, and affordable water now and into the future



Mahalo!

Questions & Answers



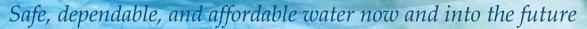




Action

Review and accept notes from

 Stakeholder Advisory Group Meeting #25 held on Tuesday, March 13, 2018





Dave Ebersold

Facilitator

Brian Thomas

Public Financial Management

DRAFT UPDATES TO WATER SYSTEM FACILITIES CHARGE

Water System Facilities Charge (WSFC)

- A one-time charge based on water use capacity
- Applies to
 - All new development requiring water from the BWS's system
 - Additional supplies needed for an existing water service

Excludes

- Developments that have paid for and installed all of a water system;
- Portion of the system installed by developers,
 e.g., source, transmission and/or storage

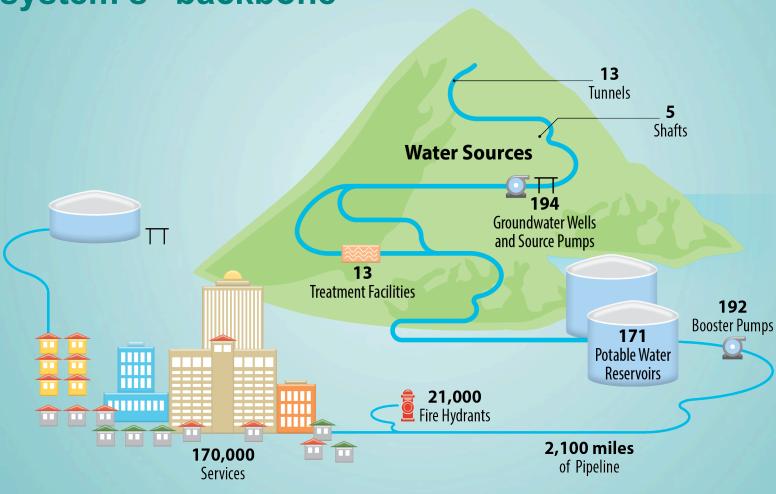
WSFC Purpose

- Fund growth-related capacity expansions
- Equitably reimburse the existing rate payers for their investment in oversizing of infrastructure to accommodate future customers

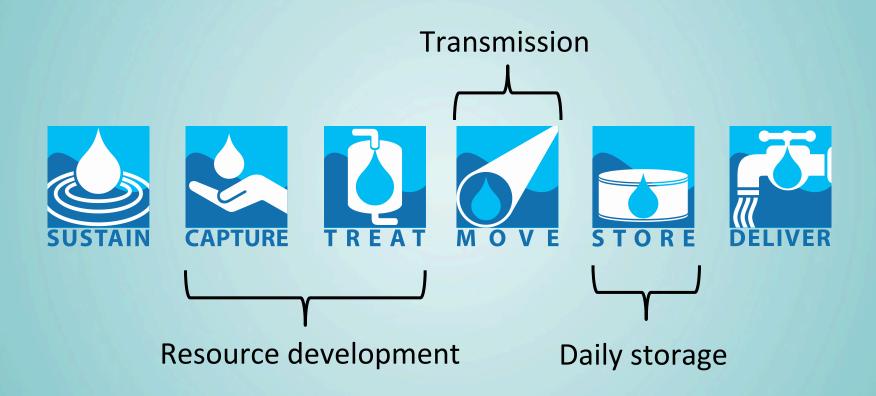
BWS's authorization for WSFC

- ♦ Hawaii Revised Statutes Chapter 46, Sections 141 148
 - 46-142(a)(2): Impact fees may be assessed, imposed, levied, and collected by: Any board for any development, or portion thereof, involving water supply or service
 - 46-143(d): An impact fee shall be substantially related to the needs arising from the development and shall not exceed a proportionate share of the costs incurred or to be incurred in accommodating the development
 - 46-146: Assessment of impact fees shall be a condition precedent to the issuance of a grading or building permit and shall be collected in full before or upon issuance of the permit
- Rules and Regulations, Chapter I, Section 1-102
 - Stipulates who is charged the WSFC and allows the Department to negotiate a charge, when appropriate

Water System Facilities Charge pays for your share of the system's "backbone"



WSFC is for the backbone system only (general use facilities)



[AWWA M1 Manual]

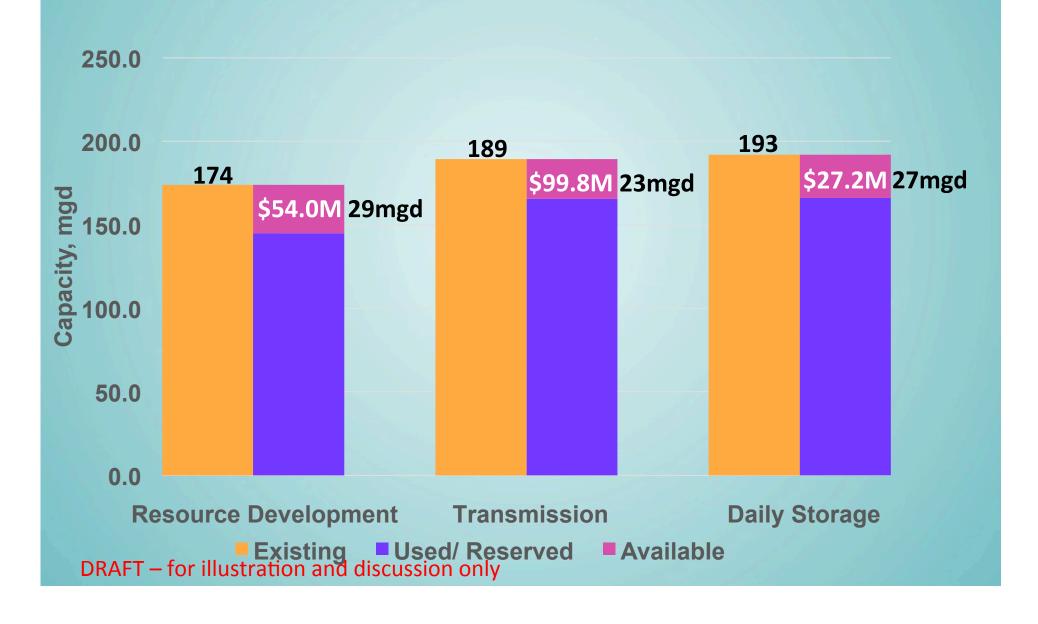
Why update the WSFC now?

- Current charges adopted in 1993
- Water use patterns have changed
- Growth needs have changed
- Available capacities in existing system have changed
- Costs have increased
- Technical analysis needs to be updated
- Concurrent with other changes to BWS's rates and charges

Five basic steps to updating the WSFC

- Determine existing available capacity in the "backbone system" and its monetary value (buy-in)
- From WMP and 10-year IIP, identify planned additions and upgrades to meet growth, and their cost (incremental)
- 3. Estimate how much capacity each customer type needs (gallons per day per fixture unit)
- 4. Calculate updated costs
- 5. Evaluate policy and implementation issues

Step 1 – Determine available capacity for buy-in



Putting the buy-in costs on a unit price basis

Buy-in component	Resource Development	Trans- mission	Daily Storage
Total Backbone System Value, RCNLD, \$ million	\$354.7	\$900.2	\$215.2
Outstanding Debt Principal, \$ million	(\$18.2)	(\$46.3)	(\$11.1)
Cash on Hand, \$ million (25.5%)	\$6.6	\$16.8	\$4.0
WSFC Fund Balance, \$ million	(\$23.1)	(\$58.6)	(\$14.0)
Adjusted System Value, \$ million	\$319.9	\$812.1	\$194.2
Amount Available for Growth, \$ million	\$54.0	\$99.8	\$27.2
Available Existing Capacity, mgd	29	23	27
Buy-in, \$/gpd	\$1.83	\$4.29	\$1.01

RCNLD = replacement cost new less depreciation

DRAFT – for illustration and discussion only

Step 2 – Identify the planned projects to meet growth needs over the next 10 years



Sample of growth-related projects in 10year Infrastructure Investment Program

Project	Percent Growth	Description
Honolulu District 42-Inch Mains	50%	Redundant 42-inch pipeline to increase capacity and increase reliability
Kuwale 242 Reservoir	100%	New reservoir to alleviate coming shortfall in leeward
Ala Moana 24-inch Main	50%	Expanded pipeline to replace existing 12-inch at end of useful life and provide additional transmission to Kakaako and Waikiki
Waialae West Well	100%	New source to provide for growth
Waikele Gulch Wells	100%	New source to provide for growth

Putting the incremental costs on a unit price basis

Incremental Component	Resource Development	Trans- mission	Daily Storage
Estimated Cost (\$ million)	\$133.1	\$97.0	\$89.0
New Capacity, mgd	12	15	10
Incremental, \$/gpd	\$11.09	\$6.57	\$9.37

Putting the combined costs on a unit price basis

	Resource Development	Trans- mission	Daily Storage
Buy-in value, \$ million	\$54.0	\$99.8	\$27.2
Incremental value, \$ million	\$133.1	\$97.0	\$89.0
Total Value \$ million	\$187.0	\$196.8	\$116.1
Buy-in capacity, mgd	29	23	27
Incremental capacity, mgd	12	15	10
Total Capacity, mgd	41	38	37
Weighted Average, \$/gpd	\$4.51	\$5.18	\$3.18

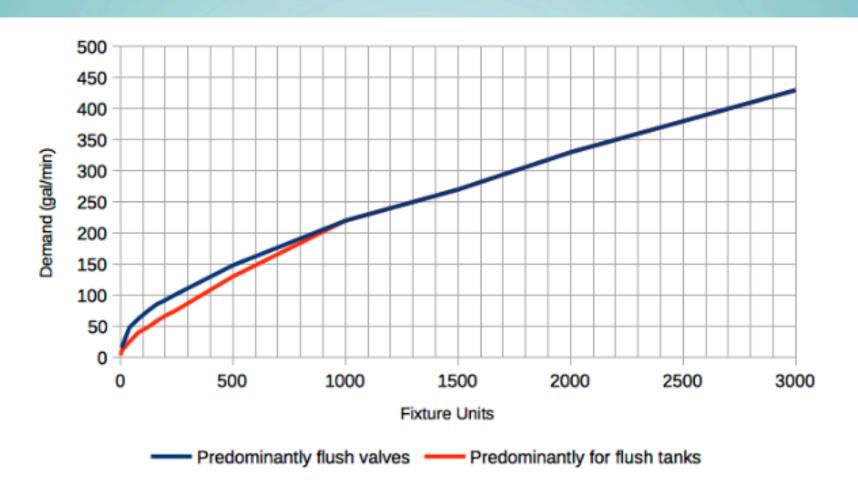
What's a fixture unit (fxtu)?

- A unit of measure, based on the rate of discharge, time of operation and frequency of use, that expresses the hydraulic load of that fixture on the system
- Equal to one cubic foot of water drained in an 1 1/4" pipe over one minute



Source: 1997 Uniform Plumbing Code

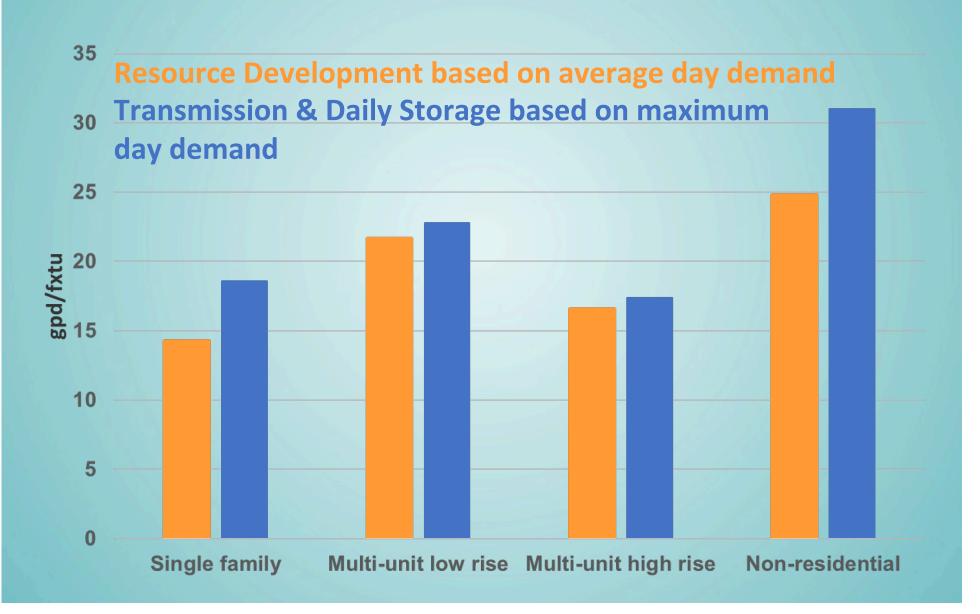
More demand = more fixture units



The Engineering ToolBox

www.EngineeringToolBox.com

Step 3: Estimate customer capacity needs



Step 4 – Calculate updated costs for WSFC (\$/FXTU)

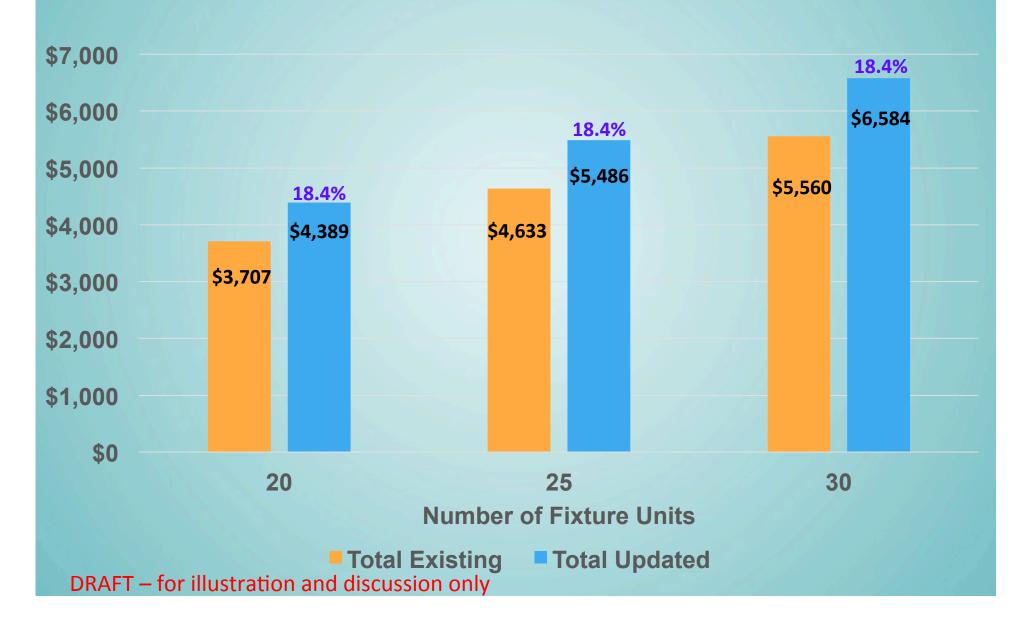
	Single family	Multi-unit Low Rise	Multi-unit High Rise	Non-Res <= 50 FXTU	Non-Res Additional > 50 FXTU
Existing					
Resource Development	\$80.04	\$117.14	\$88.14	\$257.74	\$95.15
Transmission	\$37.87	\$55.46	\$41.73	\$130.65	\$45.04
Daily Storage	\$67.42	\$98.67	\$74.25	<u>\$232.46</u>	<u>\$80.10</u>
Total	\$185.33	\$271.27	\$204.12	\$620.85	\$220.29
Updated					
Resource Development	\$64.43	\$98.17	\$74.73	\$123.10	\$111.34
Transmission	\$96.02	\$118.17	\$89.96	\$176.41	\$159.55
Daily Storage	<u>\$59.00</u>	<u>\$72.62</u>	<u>\$55.28</u>	<u>\$108.41</u>	<u>\$98.05</u>
Total	\$219.45	\$288.96	\$219.97	\$407.92	\$368.94
DRAFT – for illustration and discussion only					

Step 4 – Calculate updated costs for WSFC (\$/FXTU)

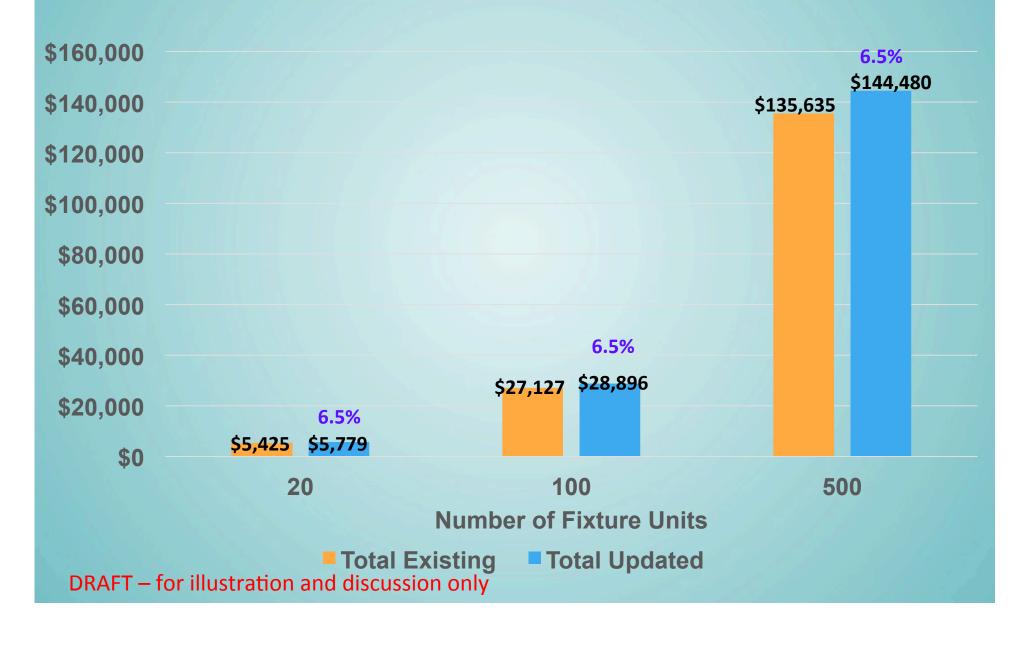
	Single family	Multi-unit Low Rise	Multi-unit High Rise	Non- Residential
Resource Development	\$64.43	\$98.17	\$74.73	\$111.88
Transmission	\$96.02	\$118.17	\$89.96	\$160.33
Daily Storage	<u>\$59.00</u>	<u>\$72.62</u>	<u>\$55.28</u>	<u>\$98.53</u>
Total	\$219.45	\$288.96	\$219.97	\$370.74

Minimum charge of 20 fixture units

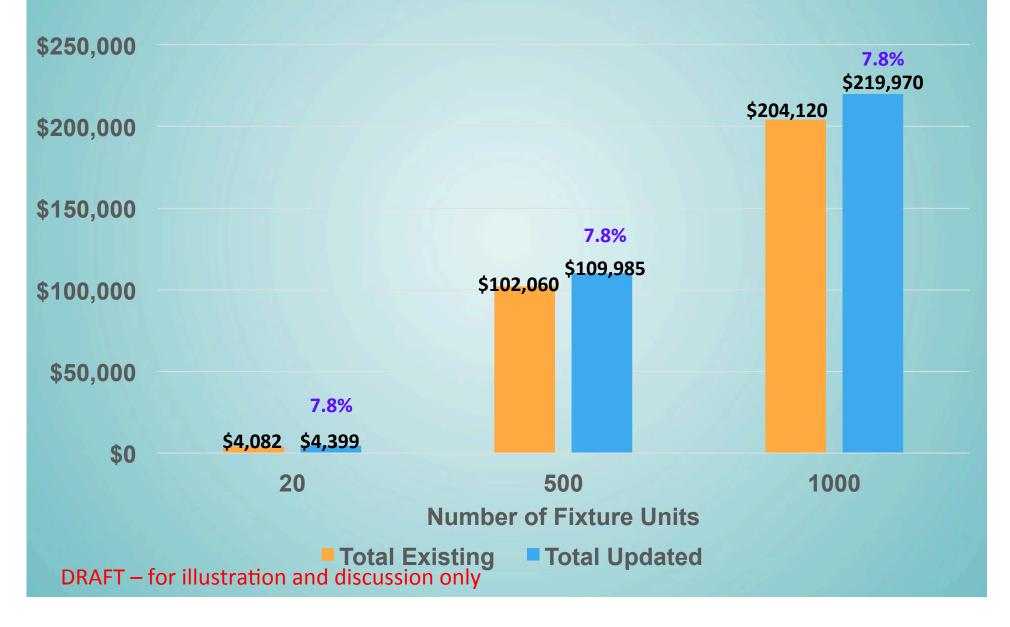
WSFC charge comparison Single family



WSFC charge comparison Multi-unit low rise



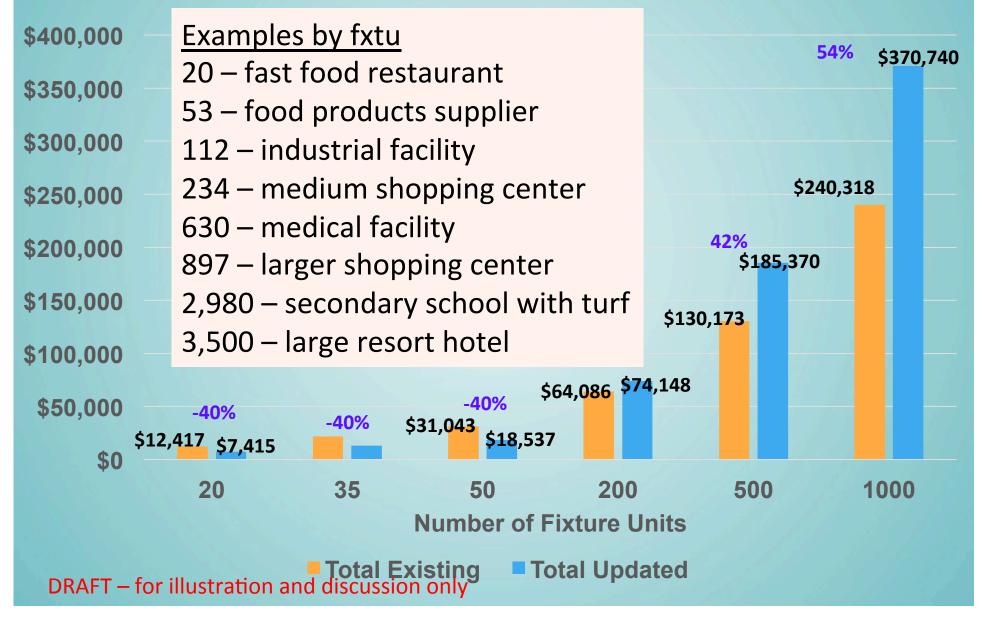
WSFC charge comparison Multi-unit high rise



WSFC charge comparison Non-residential



WSFC charge comparison Non-residential



Agricultural WSFC currently based on single family residential (SFR) usage

"The WSFC for the selected meter size is based on an average single-family residential fixture unit count for that meter size and the correlated average water use for a single-family residential unit."
Ernst & Young 1993

Meter size	1993 fxtu for SFR	Updated fxtu for SFR
3/4"	36	20.0
1"	59	34.8
1 1/2"	160	63.5
2"	350	147.4

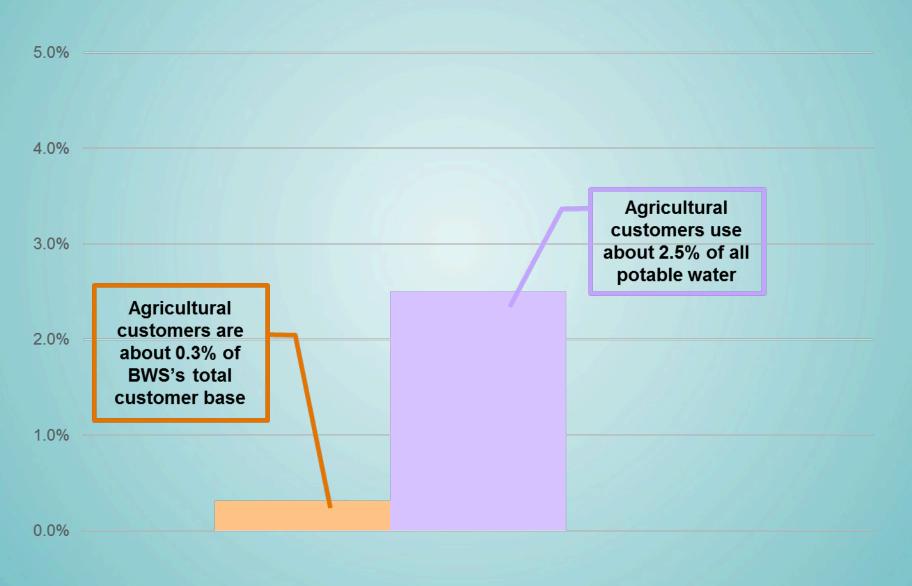
In 1 day, the average agricultural customer uses 6,000 gallons, more than half of BWS's single family residential customers use in an entire month

Average agricultural usage by meter size

Meter size	Number of meters (FY2016)	Average Usage * gpd/account
5/8"	55	1,200
3/4"	92	2,600
1"	127	2,800
1 1/2"	116	8,300
2"	114	11,900
3"	2	10,800
4"	1	37,600
6"	0	0
8"	1	3,500
Total	508	6,000

^{*}Average of FY 15 and FY 16
Agricultural customer class is 2.5% of BWS's potable water usage

Agricultural customers are large water users



Other islands base their WSFC on meter size

Meter Size	AWWA Capacity Ratios	
3/4	1	
1	1.7	
1.5	3.3	
2	5.3	
3	11.7	
4	21.0	
6	43.3	
8	93.3	

Agricultural base meter size

[AWWA M1 Manual]

Agricultural WSFC for base meter size

	Resource Development	Transmission	Daily Storage
Unit Cost, \$/gpd	\$4.51	\$5.18	\$3.18
Usage, gpd/act	6,000	7,200	7,200
1.5" Meter	\$27,085	\$37,261	\$22,898

Alternative WSFC for Agricultural

	Avg SFR FXTU	Res. Dev.	Trans.	Daily Storage	Total
Existing					
5/8"	26	\$2,081	\$985	\$1,753	\$4,819
3/4"	36	\$2,881	\$1,363	\$2,427	\$6,671
1"	59	\$4,722	\$2,234	\$3,978	\$10,934
1 1/2"	160	\$12,805	\$6,059	\$10,787	\$29,651
2"	350	\$28,015	\$13,255	\$23,596	\$64,866
Updated	Meter Ratios				
3/4"	1.0	\$8,208	\$11,291	\$6,939	\$26,438
1"	1.7	\$13,953	\$19,195	\$11,796	\$44,944
1 1/2"	3.3	\$27,085	\$37,261	\$22,898	\$87,244
2"	5.3	\$43,502	\$59,842	\$36,777	\$140,121

DRAFT – for illustration and discussion only





WSFC charge comparison Agricultural



Agricultural WSFC comparisons to other islands

	BWS*	Maui	Kauai	Hawaii
3/4"	\$26,438	\$18,884	\$21,170	NA
1"	\$44,944	\$33,356	\$35,290	\$13,750
1.5"	\$87,244	\$71,948	\$70,580	\$27,500
2"	\$140,121	\$125,012	\$112,920	\$44,000

^{*}based on meter size methodology
Other islands' WSFC based on meter size, same for all customers

DRAFT – for illustration and discussion only

Step 5 - Evaluate policy and implementation issues

- The draft charges presented recover the full cost of the impact of new agricultural customers on the water system
- ◆ This is an update from 1993
- What issues or concerns do you have?
- What options are available to address them?

Input from March 19 developers meeting

- How would the BWS look at WSFC for live-work units? Some are used for work only; others are lived in residentially.
- Can I go to a nearby building that I do not own, replace its high-flow plumbing fixtures with new lowflow fixtures, and receive a credit towards the WSFC for my new project? ENV does something like this for sewer connections now.
- We appreciate seeing the methodology shown today. It helps us understand and put the numbers in good perspective and good light.

Input from April 6 and 9 agricultural meetings

- Attendees understand the WSFC, but the amount of the charge is a surprise
- Legislative State could provide funding for BWS to offset costs specifically for agricultural WSFC
- Ernest willing to join meeting attendees in advocating for the State take a more active role in supporting agriculture
- In addition to WSFC, conversation should include other agricultural cost issues like Food Safety Modernization Act, Important Agricultural Lands incentives, etc.

Input from April 6 and 9 agricultural meetings (Cont.)

- Opportunities for re-allocating portion of Barrel Tax receipts to support agriculture, or new food tax
- Education about agricultural water conservation
- Cost of BWS subsidies borne by other customers
- Pleased BWS reached out to schedule meetings, provide information, facilitate conversation

WSFC subsidies under consideration

- DPP Affordable and Homeless Housing on City Properties
- City Council Resolutions for Affordable Housing 2012 to present
- Homeless Projects
- Fire Sprinkler Retrofit (6" meter)
- Important Agricultural Lands (IAL)

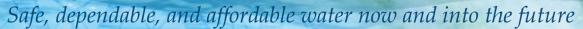
Safe, dependable, and affordable water now and into the future



Mahalo!

Questions & Answers








Dave Ebersold

Facilitator

SUMMARY AND NEXT STEPS





Dave Ebersold

Facilitator

Barry Usagawa

Board of Water Supply, Water Resources Program Administrator

FUTURE DIRECTION OF THE STAKEHOLDER ADVISORY GROUP

Questions for your input

- Would this group be willing and interested in continuing to advise the Board of Water Supply on a range of water-related issues?
- What topics are important to you going forward?
- What would be your recommended frequency of meetings?
 - Quarterly
 - Semi-annual
 - Annual

Next Stakeholder Advisory Group meetings

July XX, 20194:00 − 6:30 pmLocation TBD

Objectives:

- Review and consider public input on proposed rates
- Consider making a recommendation for approval to BWS's Board

Safe, dependable, and affordable water now and into the future





Mahalo!